RAILROAD COMMISSION OF TEXAS

CHRISTI CRADDICK, *CHAIRMAN* WAYNE CHRISTIAN, *COMMISSIONER* JIM WRIGHT, *COMMISSIONER*

> INTERNAL OIL AND GAS DIVISION Clay Woodul Assistant Director, Field Operations

M E M O R A N D U M

August 10, 2021

MEMORANDUM TO:	Chairman Christi Craddick Commissioner Wayne Christian Commissioner Jim Wright
FROM:	Clay Woodul Assistant Director, Oil and Gas Division Field Operations
SUBJECT:	Field Operations Section Monthly Report of State Managed Well Plugging Activities July 2021, FY 2021

Attached is the monthly report titled "State Managed Well Plugging Activities" for the Field Operations Section of the Oil and Gas Division. This report contains the following:

- 1. Monthly and cumulative performance measure summaries of the state managed well plugging activities of this Section.
- 2. Summary graphs of wells plugged, cost of wells plugged, number of salvage operations, and salvage proceeds.

The information contained in this report includes only those wells that have been physically plugged, invoiced by the plugging contractor, and approved for payment by Field Operations. Plugging operations are tracked daily to monitor the progress in meeting the FY 2021 goal of plugging 1,400 wells. As of July 31, 2021, a total of 1456 wells have been physically plugged, though not all of them have yet been invoiced and approved for payment.

KCW Attachments

Clay Woodul

Clay Woodul Assistant Director, Oil and Gas Division Field Operations

cc: (via email) Wei Wang, Executive Director Danny Sorrells, Director, Oil & Gas Division Megan Neal, Director, Office of General Counsel-Enforcement Jeremy Mazur, Director Government Relations Paul Delaney, Internal Auditor R.J. DeSilva, Director Communications Ryland Ramos, Office of the Governor District Directors

RAILROAD COMMISSION OF TEXAS Oil and Gas Division Field Operations Section Monthly State Managed Plugging Activities July 2021

Outcome Measure: Percentage of Kno Plugging/Orphaned Wells).	own Orphaned W	Vells Plugged with the Use of State Funds (State Managed
July	2.60%	
Fiscal Year-to-date	19.06%	
Performance Measure Goal	25 %	
Output Measure: Number of Orphaned	Wells Plugged wi	th the Use of State Funds.
July	187	
Fiscal Year-to-date	1,372	
Performance Measure Goal	1,400	
Output Measure: Total Aggregate Plugg		ls Plugged with the Use of State Funds.
July	385,751	
Fiscal Year-to-date	3,089,924	
Performance Measure Goal	3,400,000	
Efficiency Measure: Average Number o July	f Days to complet 45.8	e a State Managed Well Plugging. From Contract Award Date
Fiscal Year-to-date	42.3	
Performance Measure Goal	60	
Explanatory Measure: Number of Orpha July	aned Wells Appro 89	ved for Plugging with the Use of State Funds.
Fiscal Year-to-date	1,502	
Performance Measure Goal	1,000	
Explanatory Measure: Number of Know	vn Orphaned Well	s in Non-compliance with the Commission's Plugging Rule.
July	7,197	
Performance Measure Goal	6,000	
Explanatory Measure: Number of Wells July	Plugged, by Ope 381	
Fiscal Year-to-date	5,268	
Performance Measure Goal	5,500	
	-	rs Who Have More Than 25% of Their Wells Inactive.
July	47.5%	
Performance Measure Goal	41%	
Explanatory measure: Numbered shut-in	n/inactive wells.	
July	149,085	
Performance Measure Goal	117,000	
	.,	

RAILROAD COMMISSION OF TEXAS Oil Field Cleanup

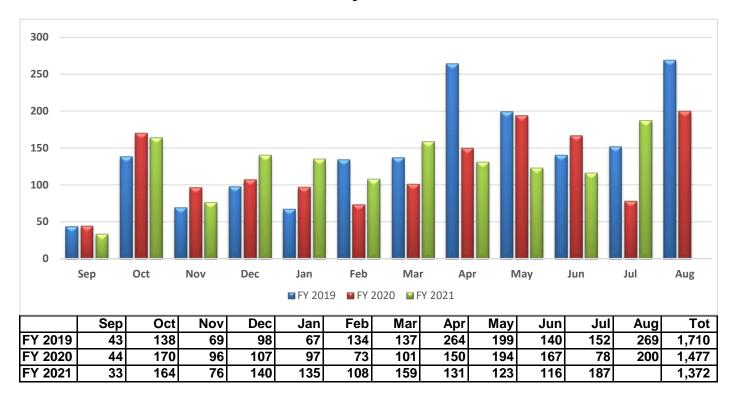
Monthly State-Funded Plugging, Pollution Abatement and Salvage Activities Commissioners Report 07/01/2021 to 07/31/2021

State-Funded Plugging Activities	
Number of wells approved for plugging this month	8
Estimated cost of approvals	\$ 3,111,000.0
Number of wells approved for this fiscal year	150
Number of approved wells remaining to plug	1570
Estimated cost to plug remaining approvals	\$ 72,125,911.84
Number of pluggings completed this month	187
Total cost to plug wells completed this month	\$ 5,880,009.90
Number of pluggings completed this fiscal year	1372
Cost of pluggings completed this fiscal year	\$ 33,247,516.80
Pollution Abatement Activities	
Number of pollution abatements approved this month	
Estimated cost of approvals	\$ 13,500.00
Number of pollution abatements approved for this fiscal year	34
Number of pollution abatements remaining	68
Estimated cost to pollution abatements remaining	\$ 1,488,360.00
Number of pollution abatements completed this month	2
Total cost of pollution abatements completed this month	\$ 25,015.15
Number of pollution abatements completed this fiscal year	25
Cost of pollution abatements completed this fiscal year	\$ 115,742.62
Salvage Activities	
Number of salvage activities completed this month	87
Total proceeds received this month	\$ 352,385.02
Number of salvage activities completed this fiscal year	460

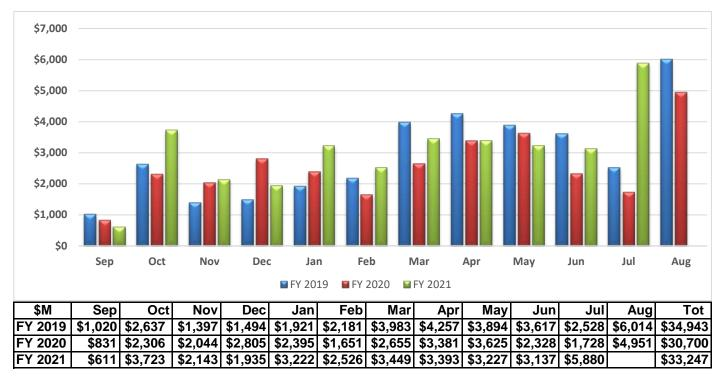
Total proceeds received this year

\$ 1,281,765.77

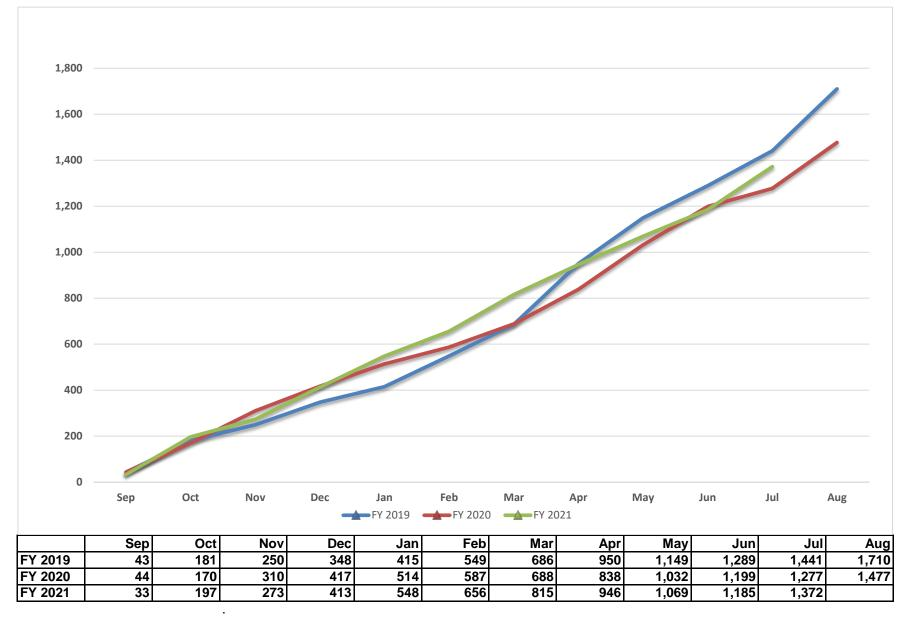
State Managed Well Plugging Program Monthly Wells Plugged July 2021

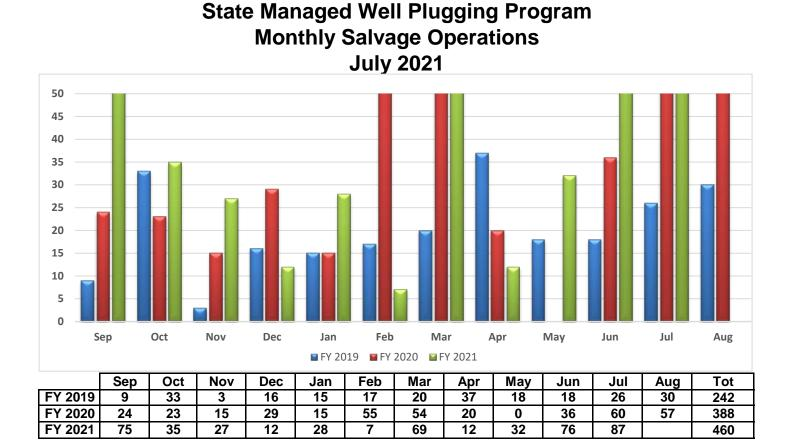




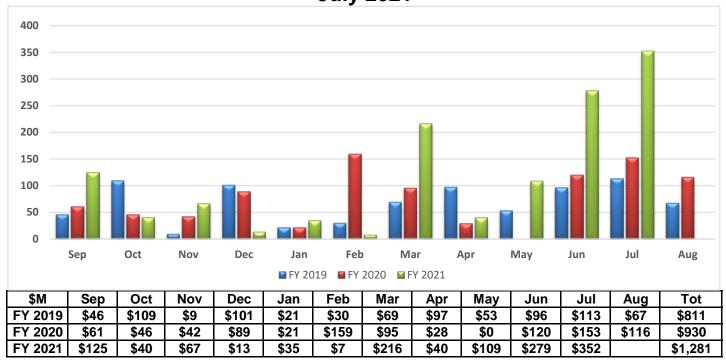


State Managed Well Plugging Program Cumulative Wells Plugged July 2021





State Managed Well Plugging Program Monthly Salvage Proceeds July 2021



State Managed Well Plugging Program Cumulative Salvage Proceeds July 2021

