## RAILROAD COMMISSION OF TEXAS

WAYNE CHRISTIAN, *CHAIRMAN* CHRISTI CRADDICK, *COMMISSIONER* JIM WRIGHT, *COMMISSIONER* 

> INTERNAL OIL AND GAS DIVISION Clay Woodul Assistant Director, Field Operations

#### M E M O R A N D U M

July 13, 2022

MEMORANDUM TO:	Chairman Wayne Christian Commissioner Christi Craddick Commissioner Jim Wright
FROM:	Clay Woodul Assistant Director, Oil and Gas Division Field Operations
SUBJECT:	Field Operations Section Monthly Report of State Managed Well Plugging Activities June 2022, FY 2022

Attached is the monthly report titled "State Managed Well Plugging Activities" for the Field Operations Section of the Oil and Gas Division. This report contains the following:

- 1. Monthly and cumulative performance measure summaries of the state managed well plugging activities of this Section.
- 2. Summary graphs of wells plugged, cost of wells plugged, number of salvage operations, and salvage proceeds.

The information contained in this report includes only those wells that have been physically plugged, invoiced by the plugging contractor, and approved for payment by Field Operations. Plugging operations are tracked daily to monitor the progress in meeting the FY 2022 goal of plugging 1,000 wells. As of June 30, 2022, a total of 1044 wells have been physically plugged, though not all of them have yet been invoiced and approved for payment.

KCW Attachments

<u>Clay Woodul</u> Clay Woodul

Assistant Director, Oil and Gas Division Field Operations

cc: (via email)
Wei Wang, Executive Director
Danny Sorrells, Director, Oil & Gas Division
Megan Neal, Director, Office of General Counsel-Enforcement
Paul Delaney, Internal Auditor
R.J. DeSilva, Director Communications
Jarred Shaffer, Office of the Governor
District Directors

#### RAILROAD COMMISSION OF TEXAS Oil and Gas Division Field Operations Section Monthly State Managed Plugging Activities June 2022

-	nown Orphaned W	ells Plugged with the Use of State Funds (State Managed
Plugging/Orphaned Wells).	1.250/	
June	1.35%	
Fiscal Year-to-date	12.48%	
Performance Measure Goal	15.5 %	
Output Measure: Number of Orphaned	l Wells Plugged wit	h the Use of State Funds.
June	108	
Fiscal Year-to-date	1,000	
Performance Measure Goal	1,000	
Output Measure: Total Aggregate Plug	ging Depth of Wel	ls Plugged with the Use of State Funds.
June	263,300	
Fiscal Year-to-date	2,264,629	
Performance Measure Goal	2,000,000	
Efficiency Measure: Average Number June Fiscal Year-to-date Performance Measure Goal	of Days to complete 63 48.43 50	e a State Managed Well Plugging. From Contract Award Date
		ved for Plugging with the Use of State Funds.
June	117	
Fiscal Year-to-date	1,312	
Performance Measure Goal	1,000	
Explanatory Measure: Number of Kno	wn Orphaned Well	s in Non-compliance with the Commission's Plugging Rule.
June	8,012	
Performance Measure Goal	6,500	
Explanatory Measure: Number of Wel June	ls Plugged, by Oper 547	
Fiscal Year-to-date	6,450	
Performance Measure Goal	6,500	
Performance Measure Goar	0,300	
	-	rs Who Have More Than 25% of Their Wells Inactive.
June	46.2 %	
Performance Measure Goal	47.5%	
Explanatory measure: Numbered shut-	in/inactive wells.	
June	147,150	
Performance Measure Goal	140,000	

### **RAILROAD COMMISSION OF TEXAS Oil Field Cleanup**

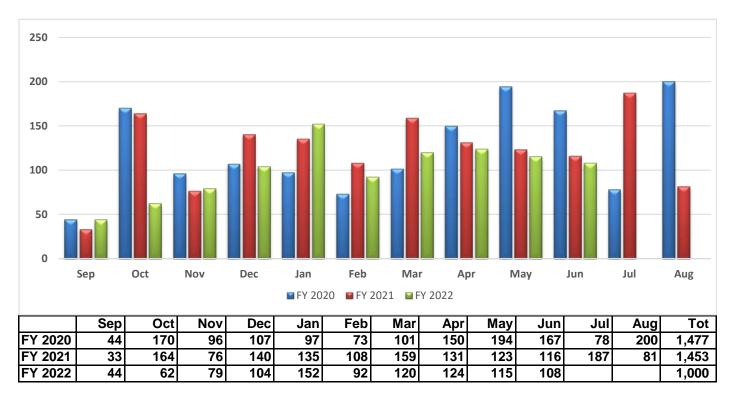
### Monthly State-Funded Plugging, Pollution Abatement and Salvage Activities **Commissioners Report** 06/01/2022 to 06/30/2022

State-Funded Plugging Activities	
Number of wells approved for plugging this month	
Estimated cost of approvals	
Number of wells approved for this fiscal year	
Number of approved wells remaining to plug	
Estimated cost to plug remaining approvals	
Number of pluggings completed this month	
Total cost to plug wells completed this month	
Number of pluggings completed this fiscal year	
Cost of pluggings completed this fiscal year	
Pollution Abatement Activities	
Number of pollution abatements approved this month	
Estimated cost of approvals	
Number of pollution abatements approved for this fiscal year	
Number of pollution abatements remaining	
Estimated cost to pollution abatements remaining	
Number of pollution abatements completed this month	
Total cost of pollution abatements completed this month	
Number of pollution abatements completed this fiscal year	
Cost of pollution abatements completed this fiscal year	
Salvage Activities	
Number of salvage activities completed this month	
Total proceeds received this month	
Number of salvage activities completed this fiscal year	

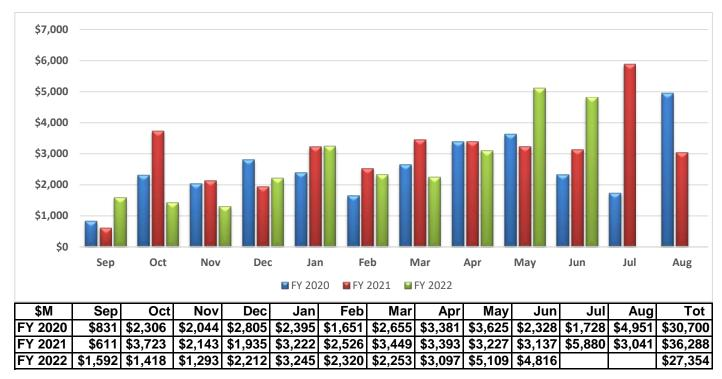
Total proceeds received this year

\$ 2,085,931.25

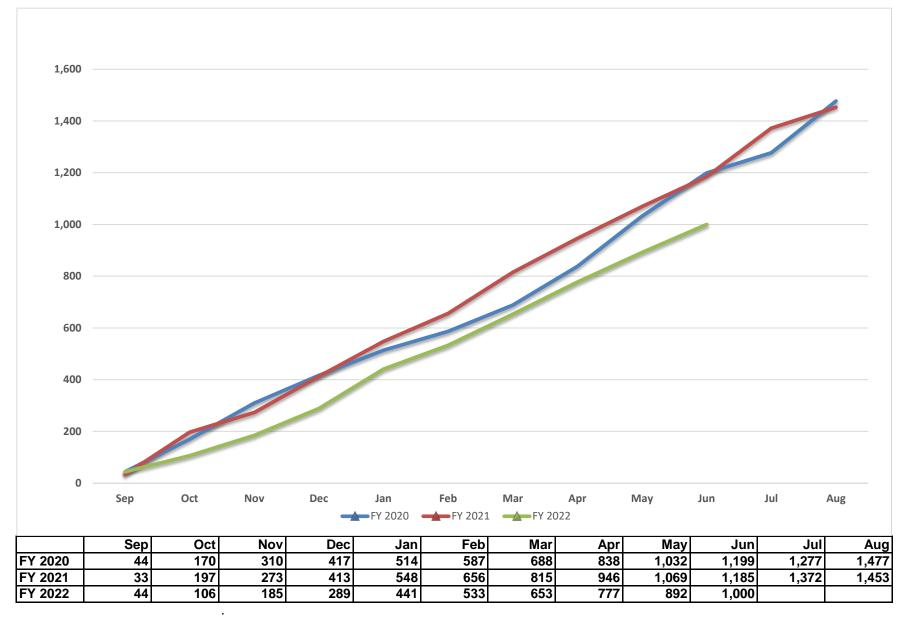
## State Managed Well Plugging Program Monthly Wells Plugged June 2022

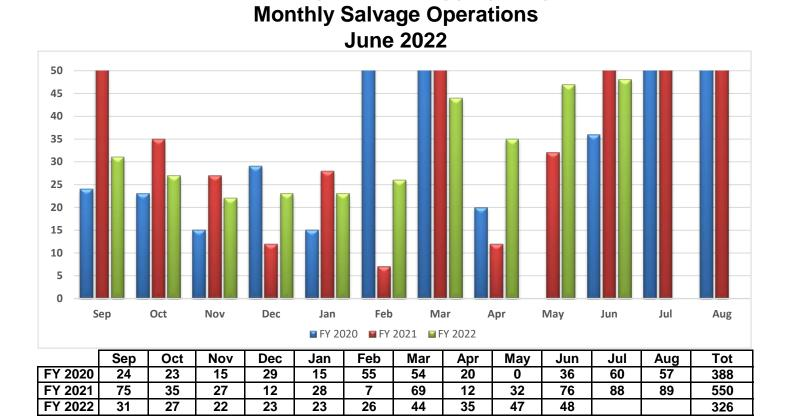






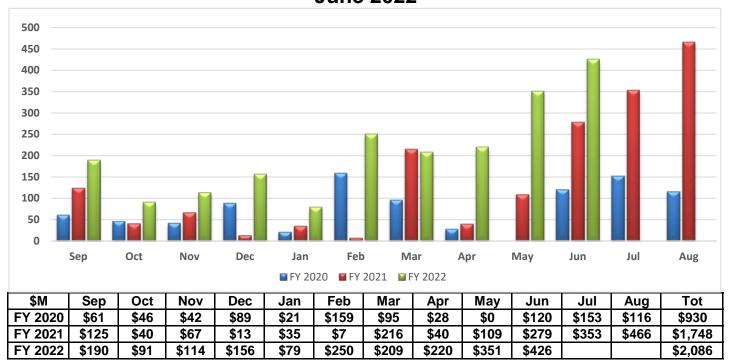
## State Managed Well Plugging Program Cumulative Wells Plugged June 2022





**State Managed Well Plugging Program** 

# State Managed Well Plugging Program Monthly Salvage Proceeds June 2022



### State Managed Well Plugging Program Cumulative Salvage Proceeds June 2022

