RAILROAD COMMISSION OF TEXAS

CHRISTI CRADDICK, CHAIRMAN WAYNE CHRISTIAN, COMMISSIONER JIM WRIGHT. COMMISSIONER

> **INTERNAL** OIL AND GAS DIVISION CLAY WOODUL ASSISTANT DIRECTOR, FIELD OPERATIONS

MEMORANDUM

December 12, 2023

MEMORANDUM TO: Chairman Christi Craddick

> Commissioner Wayne Christian Commissioner Jim Wright

FROM: Clay Woodul

Assistant Director, Oil and Gas Division

Field Operations

SUBJECT: Field Operations Section

Monthly Report of State Managed Well Plugging Activities

November 2023, FY 2024

Attached is the monthly report titled "State Managed Well Plugging Activities" for the Field Operations Section of the Oil and Gas Division. This report contains the following:

- 1. Monthly and cumulative performance measure summaries of the state managed well plugging activities of this Section.
- 2. Summary graphs of wells plugged, cost of wells plugged, number of salvage operations, and salvage proceeds.

The information contained in this report includes only those wells that have been physically plugged, invoiced by the plugging contractor, and approved for payment by Field Operations. Plugging operations are tracked daily to monitor the progress in meeting the FY 2024 goal of plugging 1,800 wells. As of November 30, 2023, a total of 391 wells have been physically plugged, though not all of them have yet been invoiced and approved for payment.

KCW

Keith May For Clay Woodul Attachments

Assistant Director, Oil and Gas Division Field Operations

(via email) cc:

Wei Wang, Executive Director

Danny Sorrells, Director, Oil & Gas Division

Megan Neal, Director, Office of General Counsel-Enforcement

Paul Delaney, Internal Auditor

R.J. DeSilva, Director Communications Jarred Shaffer, Office of the Governor

District Directors

RAILROAD COMMISSION OF TEXAS

Oil and Gas Division

Field Operations Section

Monthly State Managed Plugging Activities

November 2023

Outcome Measure: Percentage of Known Orphaned Wells Plugged with the Use of State Funds (State Managed

Plugging/Orphaned Wells).

October 1.25 % Fiscal Year-to-date 3.82 % Performance Measure Goal 20.0 %

Output Measure: Number of Orphaned Wells Plugged with the Use of State Funds.

October 102 Fiscal Year-to-date 313 Performance Measure Goal 2.000

Output Measure: Total Aggregate Plugging Depth of Wells Plugged with the Use of State Funds.

October 277,776 Fiscal Year-to-date 635,815 Performance Measure Goal 4,000,000

Efficiency Measure: Average Number of Days to complete a State Managed Well Plugging. From Contract Award Date

October 34.4 Fiscal Year-to-date 27.3 Performance Measure Goal 50

Explanatory Measure: Number of Orphaned Wells Approved for Plugging with the Use of State Funds.

October 116 Fiscal Year-to-date 485 Performance Measure Goal 2,000

Explanatory Measure: Number of Known Orphaned Wells in Non-compliance with the Commission's Plugging Rule.

October 8,184 Performance Measure Goal 7,500

Explanatory Measure: Number of Wells Plugged, by Operators, Without the Use of State Funds.

October 618 Fiscal Year-to-date 1,930 Performance Measure Goal 6,000

Explanatory measure: Percentage of Active Well Operators Who Have More Than 25% of Their Wells Inactive.

October 47.6 % Performance Measure Goal 48.0 %

Explanatory measure: Numbered shut-in/inactive wells.

October 148,402 Performance Measure Goal 146,000

RAILROAD COMMISSION OF TEXAS Oil Field Cleanup

Monthly State-Funded Plugging, Pollution Abatement and Salvage Activities Commissioners Report

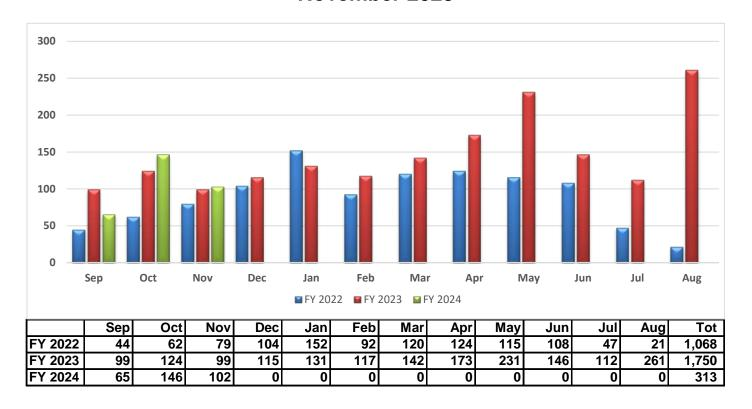
11/01/2023 to 11/30/2023

State-Funded Plugging Activities	
Number of wells approved for plugging this month	116
Estimated cost of approvals	\$ 3,892,830.00
Number of wells approved for this fiscal year	485
Number of approved wells remaining to plug	2756
Estimated cost to plug remaining approvals	\$ 120,436,274.14
Number of pluggings completed this month	102
Total cost to plug wells completed this month	\$ 3,399,835.11
Number of pluggings completed this fiscal year	313
Cost of pluggings completed this fiscal year	\$ 7,604,834.94
Pollution Abatement Activities	
Number of pollution abatements approved this month	6
Estimated cost of approvals	\$ 50,188.00
Number of pollution abatements approved for this fiscal year	18
Number of pollution abatements remaining	73
Estimated cost to pollution abatements remaining	\$ 556,748.00
Number of pollution abatements completed this month	3
Total cost of pollution abatements completed this month	\$ 63,102.44
Number of pollution abatements completed this fiscal year	11
Cost of pollution abatements completed this fiscal year	\$ 526,006.23
Salvage Activities	
Number of salvage activities completed this month	37
Total proceeds received this month	\$ 190,903.23
Number of salvage activities completed this fiscal year	95

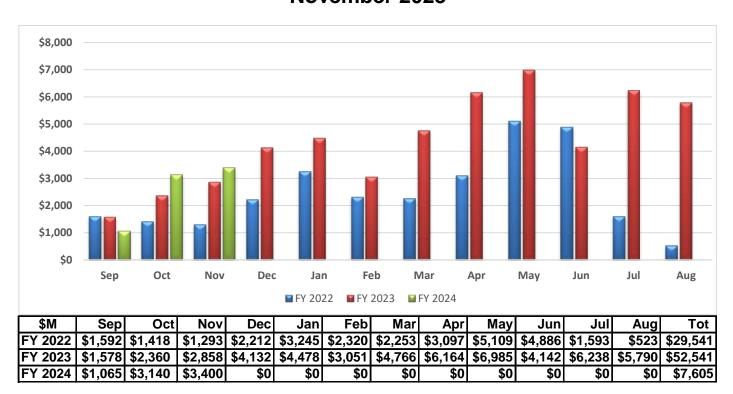
Total proceeds received this year

\$ 405,961.94

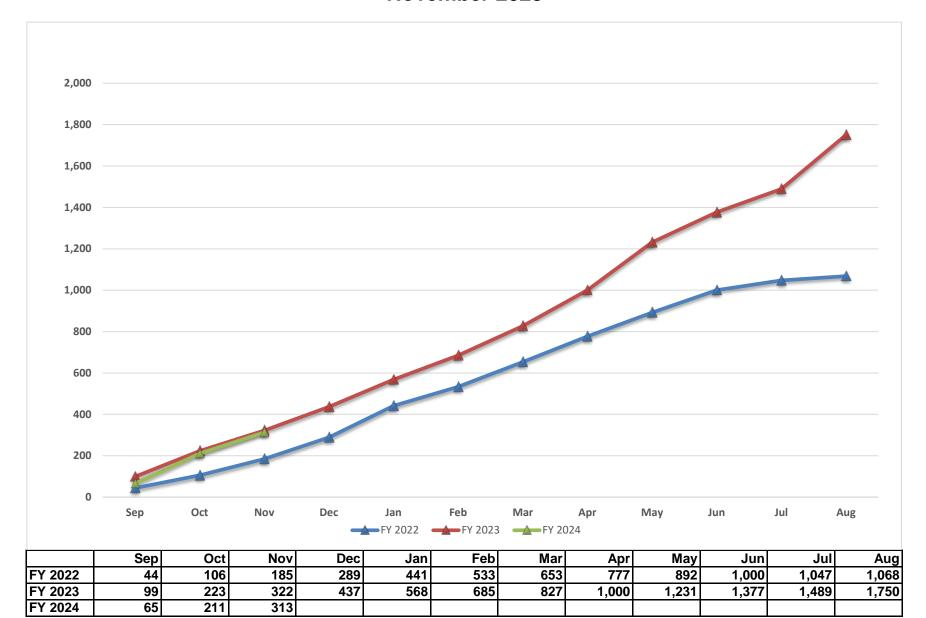
State Managed Well Plugging Program Monthly Wells Plugged November 2023



State Managed Well Plugging Program Monthly Cost of Wells Plugged November 2023

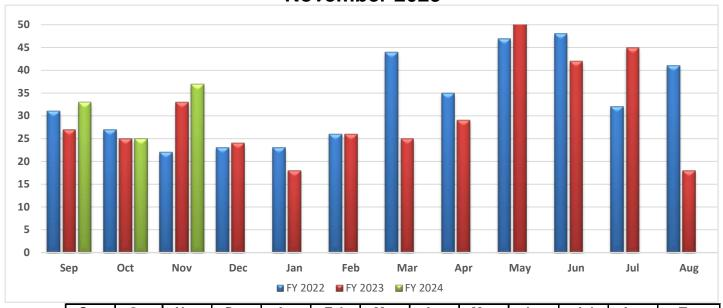


State Managed Well Plugging Program Cumulative Wells Plugged November 2023



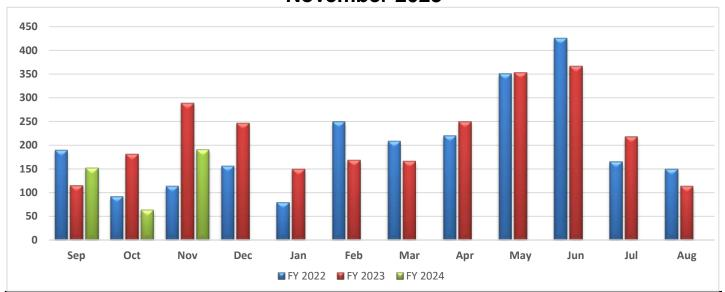
Page 4

State Managed Well Plugging Program Monthly Salvage Operations November 2023



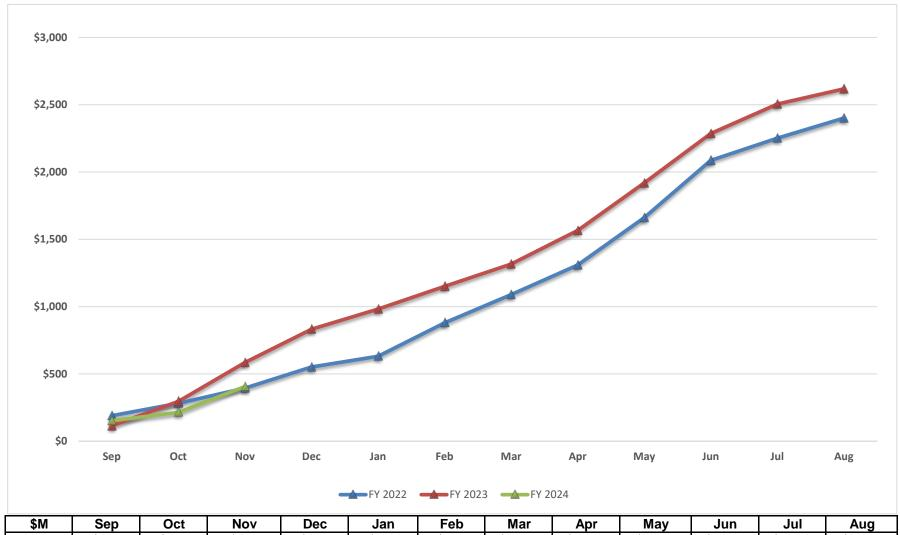
	Sep	Oct	Nov	Dec	Jan	Feb	Mar	Apr	May	Jun	Jul	Aug	Tot
FY 2022	31	27	22	23	23	26	44	35	47	48	32	41	399
FY 2023	27	25	33	24	18	26	25	29	52	42	45	18	364
FY 2024	33	25	37										95

State Managed Well Plugging Program Monthly Salvage Proceeds November 2023



\$M	Sep	Oct	Nov	Dec	Jan	Feb	Mar	Apr	May	Jun	Jul	Aug	Tot
FY 2022	\$190	\$91	\$114	\$156	\$79	\$250	\$209	\$220	\$351	\$426	\$165	\$150	\$2,401
FY 2023	\$114	\$182	\$289	\$247	\$150	\$169	\$166	\$250	\$353	\$367	\$218	\$114	\$2,617
FY 2024	\$152	\$63	\$191										\$406

State Managed Well Plugging Program Cumulative Salvage Proceeds November 2023



\$M	Sep	Oct	Nov	Dec	Jan	Feb	Mar	Apr	May	Jun	Jul	Aug
FY 2022	\$190	\$281	\$395	\$551	\$631	\$880	\$1,089	\$1,309	\$1,660	\$2,086	\$2,251	\$2,401
FY 2023	\$114	\$296	\$585	\$832	\$982	\$1,150	\$1,316	\$1,566	\$1,919	\$2,286	\$2,504	\$2,618
FY 2024	\$152	\$215	\$406									

Page 6